Datasheet
Submersible level transmitter
SUP-P260-M3



Committed to process automation solutions

Tel: 86-15158063876

E-mail: info@supmea.com

www.supmea.com



Datasheet

The submersible Level Transmitter is designed with a slender structure, highest accuracies, low temperature errors, ensure the suitability of the transmitter for all submerged level measurements. The transmitter provide continuous liquid level measurement by sensing the hydrostatic pressure produced by the height of liquid above the sensor and providing a 4-20 mA output signal compatible with PLC, panel meter, data logger, and other electronic equipment. The transmitter consists of a sensing element, encased in a 316 SS housing with cage and large diameter 316 SS diaphragm seal. The sensor prevents moisture intrusion, along with the integrated lightning protection, suitable for both indoor and outdoor use.

Application

- Deep well and borehole measurements
- Level measurement in open bodies of water
- Sewage lift and pumping stations
- Settling ponds and rainwater basins
- Ground water monitoring
- Drinking water system
- Vessel and storage systems
- Overfilling and no-load operation monitoring
- Level measurement in rivers and lakes

Features

- Slender design
- Durable 316 SS construction for reliable, long life in harsh environments
- good long term stability
- Diaphragm is protected from physical damage and turbulence
- Excellent chemical compatibility for wide application use
- Ingress protection up to IP 68
- Optional cases



Submersible level transmitter



Parameter

Relative pressure											
bar	00.25	00.4	00.6	01	01.6	02.5	04	05			
mH2O	02.5	04	06	010	016	025	040	050			
psi	03.6	05.8	07.8	014.5	023.2	036.2	058	072.5			

The given measuring ranges are also available in mbar, kPa and MPa.

Measure range	0m-0.5m-50m
Overload pressure	≤200%FS
Pressure type	G(Gauge pressure),A(Absolute pressure)
Accuracy	0.5%
Stability	±0.2%FS/Year
Zero temperature drift	±0.03%FS/℃
Sensitivity drift	±0.03%FS/℃
Temp compensation	-10℃-65℃
Medium temperature	-20℃-65℃
Power supply	12VDC-30VDC
Signal output	4mA-20mA, 0V-5V(Customized)
Load Resistance	Current type: \leq (U-12) /0.02(Ω)
Ingress protection	IP68

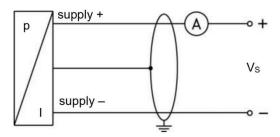
Electrical connection													
Cable lengt	hs												
Meter (m)	1.5	3	5	10	15	20	25	30	40	50	60	80	100
Feet (ft)	5	10	20	30	40	50							

Other cable lengths on request

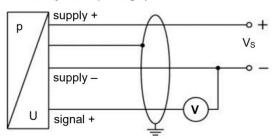


Wiring diagrams

2-wire-system (current)



3-wire-system (voltage)



Current output: Voltage output:

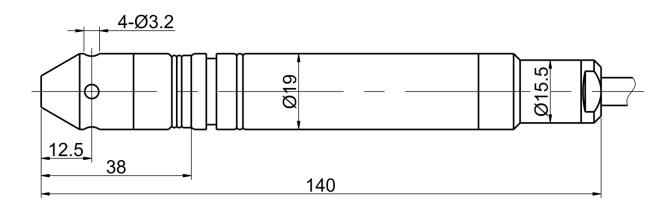
Red: 24V + Green: Current + Black: GND Red: 24V + Green: 24V -Yellow: Voltage +

Black: GND

RS485 output:

Red: 24V + Green: 24V -Yellow: 485A Blue: 485B Black: GND

Dimension





Ordering code

Use the character form the chart below to construct a product code.

Range selection table

0	02.5	1	04	2	06	3	010	4	016
5	025	6	040	7	050	Χ	Customized		

SUP-P260-M3-03-K-A1-M3-1-20-N9								Description						
SUP-P260-M3	-	-	-	-	-	-	-	-	-	-	-		-	Description
	03												_	3m
	05													5m
	07													7m
Measurement	10													10m
Range	20													20m
	50													50m
	1H													100m
	XX													Other
		K												0.5 Class
Accuracy		G												0.25 Class(Only range ≥10m)
		Χ												Other
			A1											Two-wire 4-20mA
Outrout and Davis	C	بدايد	R2											RS485,24VDC
Output and Powe	Output and Power Supply V1													0-5V,24VDC
			XX											Other
Diambra and N	1-4	.: _ 1		М3										SS316L
Diaphragm N	viater	ıaı		XX										Other
D N4 ('					1									304SS,IP68
Probe Materia Prote		_	ress		2									SS316L,IP68
Prote	Cuon				Χ									Other
						05								5m
						10								10m
Cable		_	4	L \		20								20m
(Recommende			_	n =	-	50								50m
measule	measurement range)					1H								100m
						XX								Other
							N9							Polyvinyl Chloride
Cable S	heatl	h Ma	ateri	al			N2							Polyurethane
							XX							Other

$-\Lambda$	2	ne		a	20	es
- - 1	9, 97	-	⊳ 1	w /	-	-

Data logger Panel meter Panel meter





