



Datasheet Ultrasonic flowmeter SUP-2100H



Committed to process automation solutions Tel: 86-15158063876 E-mail: info@supmea.com www.supmea.com



Datasheet

Ultrasonic flowmeter SUP-2100H

The latest SUP-2100H flowmeter has combined mobile convenient straight forward and quick liquid measurement with the highly proven precision reliability and performance of ultrasonic technology. Simply attach the sensor unit to the tube and connect the compact evaluation unit - now just read the results. It is just as easy to use this device for data logging. Its ease of use and flexibility make the SUP-2100H the ideal solution for flow measurement in a variety of applications in virtually any sector of industry.

Applications

- Chemicals
- Tap water
- Sewage water
- Raw Sewage
- Water plant
- Building water supply
- Heating flow monitoring
- Food and drug
- Water supply

Features

- 0.5% of linearity
- Patent balanced lower-voltage multi-pulse
- Ultrasonic igniting
- Built-in date totalizers
- 0.5 second totalizing period
- 100 Pico-second resolution of time measurement
- 0.2% of repeatability
- 4 flow totalizers
- Built-in data logger
- Good anti-interference

Principle

The flow meter operates by alternately transmitting and receiving a frequency modulated burst of sound energy between the two transducers and measuring the transit time that it takes for sound to travel between the two transducers. The difference in the transit time measured is directly and exactly related to the velocity of the liquid in the pipe.



SUP-2100H





Parameters

Linearity	0.5%				
Repeatability	0.2%				
Accuracy	\pm 1% of reading at rates>0.2 mps				
Response Time	0.999 seconds, user.configurable				
Velocity	\pm 32 m/s				
Pipe Size	32mm.2000mm				
Rate Units	Meter, Feet, Cubic Meter, Liter, Cubic Feet, USA Gallon, Imperial Gallon, Oil Barrel, USA Liquid Barrel, Imperial Liquid Barrel, Million USA Gallons. User configurable.				
Totalizer	7.digit totals for net, positive and negative flow respectively				
Liquid Types	Virtually all liquids				
Security	Setup values Modification Lockout. Access code needs unlocking				
Display	4x8 Chinese characters or 4x16 English letters				
Communication Interface	RS-232C, baud.rate: from 75 to 57600. Protocol made by the manufacturer and compatible with that of the FUJI ultrasonic flow meter. User protocols can be made on enquiry.				
Transducers	Model M2 for standard, other 4 models for optional				
Transducer Cord Length	Standard 2x5 meters, optional 2x10 meters/2x15 meters				
Power Supply	3 AAA Ni.H built.in batteries. when fully recharged it will last over I0 hours of operation. 100V.240VAC for the charger				
Data Logger	Built.in data logger can store over 2000 lines of data				
Manual Totalizer	7-digit press-key-to-go totalizer for calibration				
Housing Material	ABS				
Case Size	100x66x20mm				
Handset weight	514g (1.2 lbs) with batteries				





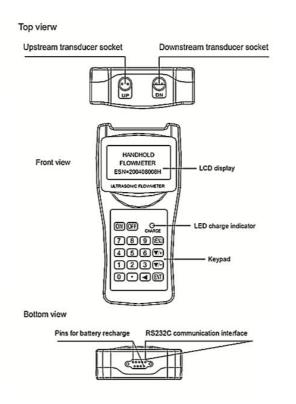
Sensor	Picture	Model	Caliber	Temperature	Size
Standard clamp	*	Small	DN32-100		45×25×32
		Medium	DN50-700	-30~90 ℃	64×39×44
	**	Big	DN300-2000		97×54×53
High temperature clamp	1	Small	DN32-100		45×25×32
	1	Medium	DN50-700	-30~160 ℃	64×39×44
	1	Big	DN300-2000		97×54×53
Standard frame	*	Small	DN15-100		318×59×85
		Medium	DN50-300	-30~90 ℃	568×59×85
	~	Extend	DN300-700		188×59×49
High temperature clamp	\$	Small	DN15-100		318×59×110
		Medium	DN50-300	-30~160 ℃	568×59×110
	\$	Extend	DN300-700		188×59×49

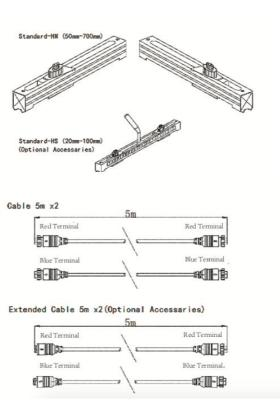




Dimension

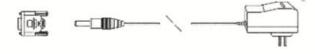
Converter





Sensor

Converted Terminal and AC/ DC Converted Adapter



Cable of RS-232C interface



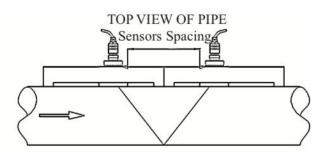




Installation

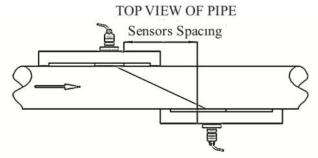
V-method Installation

V-method installation is the moswidely used mode for daily measurement with pipe inner diameters ranging from 20 millimeter to 300 millimeter. It is also called reflective mode ormethod.



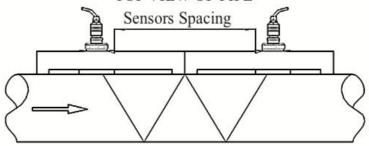
Z-method Installation

Z-method is commonly used when the pipe diameter is more than 300 millimeters



W-method Installation

W-method is usually used on plastic pipes with a diameter from 10 millimeters to 100 millimeters. TOP VIEW OF PIPE







Ordering code

SUP-2100H-ST1-DNXX-J6-T1-V8-CS5					Description		
SUP-2100H	-	-	-	-	-	-	-
	ST1						Standard small clamp type (DN432~DN100)
	ST2						Standard medium-sized clamp (DN50~DN700)
	ST3						Standard large clamp type (DN300~DN2000)
	ST4						High temperature small clamp type (DN32~DN100)
	ST5						High temperature medium-sized clamp type (DN50~DN700)
Type of	ST6						High temperature large clamp type (DN300~DN2000)
Sensor	ST7						Standard small bracket type (DN15~DN100)
	ST8						Standard medium bracket type (DN50~DN300)
	ST9						Standard extension bracket type (DN300~DN700)
	ST10						High temperature small bracket type (DN15~DN100)
	ST11						High temperature medium bracket type (DN50~DN300)
	ST12						High temperature extension bracket type (DN300~DN700)
Pipe siz	ze	DNXX					Standard/high temperature outer clamp sensor range: DN32~DN2000 Standard/high temperature bracket sensor
A			J6				range: DN32~DN700
Acc	uracy		10	Ŧ٩			<u>1.0%</u> -30℃~90℃
Temperature resistance		e	T1			(Standard clamp/stand type only)	
		T2	T2		30℃~160℃		
						(Only high temperature clamp/stand type)	
Power supply V8			V8		Battery powered (3.6V Ni-MH) + 220VAC dual power supply		
				CS5	5m*2 (Standard)		
Length					CS10	10m*2	

